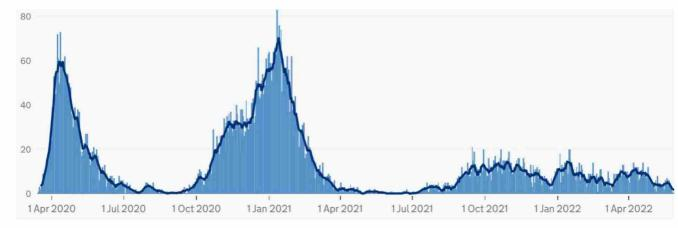
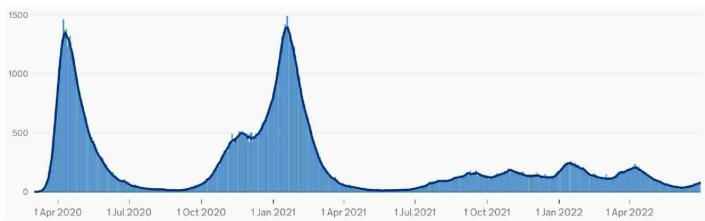


Daily deaths with Covid-19 on the death certificate





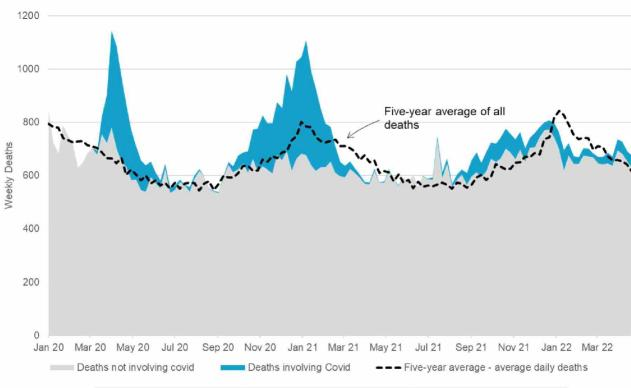
UK



Source: UKHSA Covid dashboard, as of 06/02/2024



Excess weekly deaths, Wales



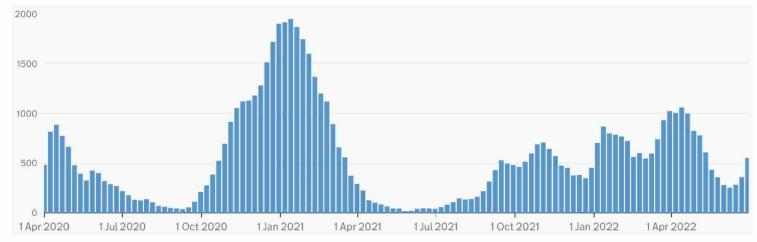
Source: ONS Monthly mortality analysis, July 2023

	Wave 1 (15/03/2020 to 31/05/2020)	Wave 2 (01/10/2020 to 28/02/2021)
Deaths involving Covid-19	2,109	4,429
Excess deaths	2,251	3,187
% excess	32%	21%

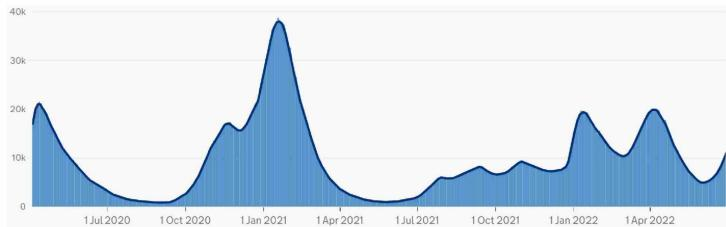


Weekly Covid-19 patients in hospital





UK

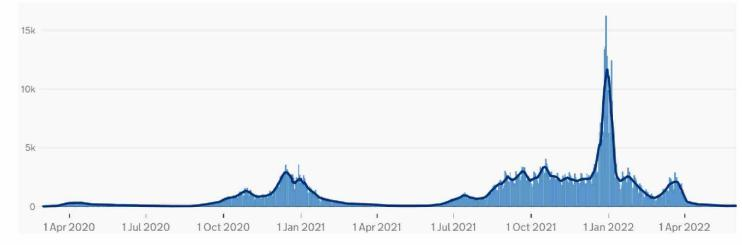


Source: UKHSA Covid dashboard

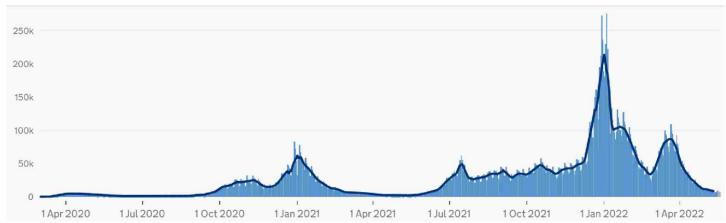


New cases of Covid-19 per day by specimen date





UK



Source: UKHSA Covid dashboard



Estimated percentage of the population testing positive for Covid-19

